

# DISCOVER great design.

Design-Craft gives you room to explore a constellation of possibilities. Bring tomorrow's trends to today's cabinetry with forward-thinking materials that push the boundaries of design technology, as well as finishes and styles ranging from traditional raised panel doors and classic stains to contemporary looks and cutting-edge finishes. Create a space that launches you into your passions and showcases your personal style.

## Great design.

ENVISION: room gallery
EXPLORE: wood species & MDF
premium veneer & MDF 46
thermofoil 48
exclusive materials 52
decorative inserts 56

# CREATE greater capacity.

Our products are manufactured with sustainability in mind—

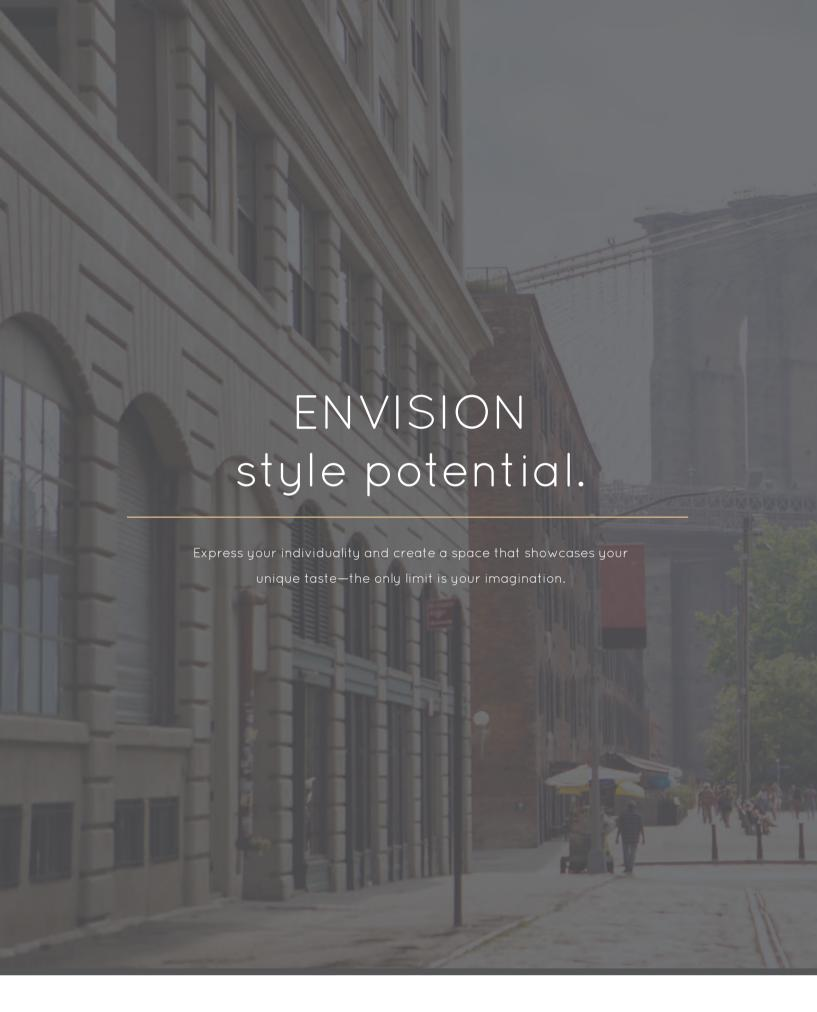
Design-Craft's lifetime durability and space-saving frameless

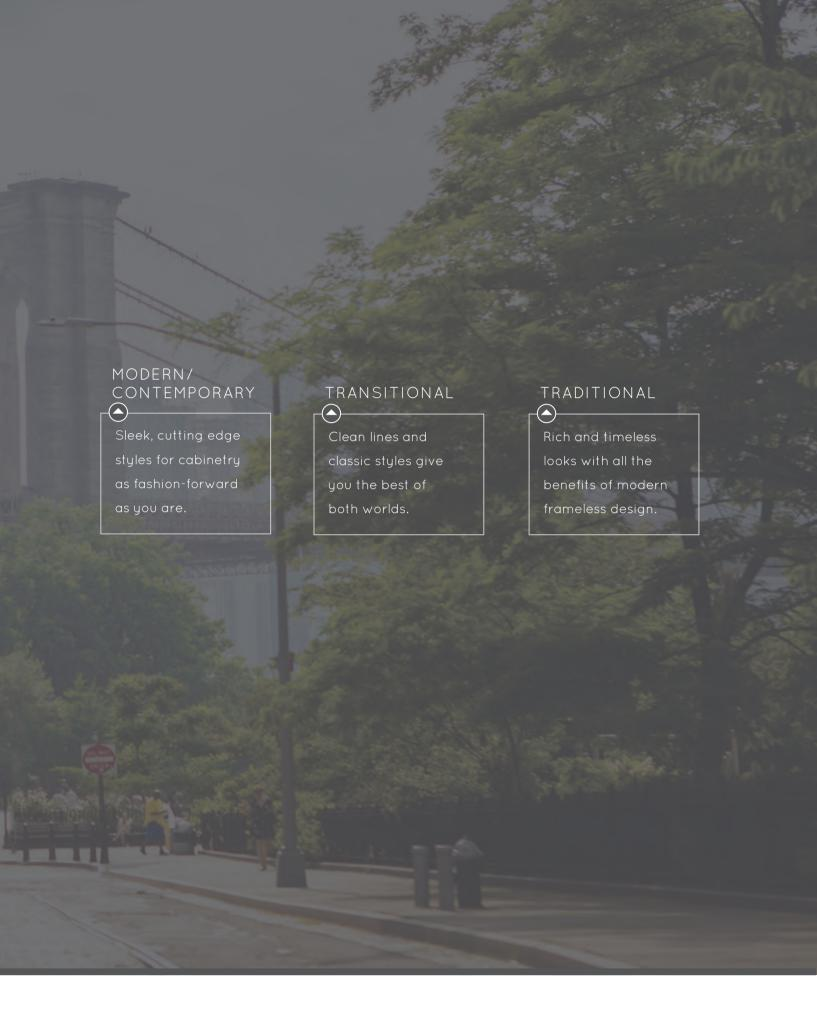
construction require less material, preserving more natural resources.

## Greater capacity.

$\cup$	
OPTIMIZE: organization	26
EXPERIENCE: frameless	60
SUSTAIN: green initiatives	64











## Bella & Brava

EXPRESS YOURSELF with your favorite bold blue in a serene Mid-century Modern space.



### CREATE THIS LOOK:

Bella in Eagle Rock on whitewood (Finish Select) and Celeste Classic with Brava brushed stainless steel and White Gloss glass





# Loxley & Bella

ADD ON-TREND CONTRAST to a timeless, crisp white kitchen with bold Smoke stain and rustic Peppered Appaloosa finish.

#### **CREATE THIS LOOK:**

Loxley with Flat Panel in Irish Créme Classic and Peppered Appaloosa on cherry; Bella in Smoke on heartwood





# Loxley

CREATE layers of texture with warm gray paint, mirrored doors, and rustic wood accents.



## CREATE THIS LOOK:

Loxley with Flat Panel in Frappe Classic and Greystone on oak



## Bella & Brava

UTILIZE MDF as an alternative to maple for painted finishes—it creates the same sleek, uniform look with even greater resistance to expansion and contraction.







## Providence

COMBINE classic white cabinets with contemporary linear design for a fresh, inviting feel. Add a versatile workspace with a freestanding rolling cart.



#### **CREATE THIS LOOK:**

Providence with Flat Panel in White Icing Classic and Espresso on oak





## Pike's Peak & Brava

GO BOLD by mixing wood grain texture and glass in multiple layers for a timeless, modern arrangement.

### CREATE THIS LOOK:

Pike's Peak in Tobacco textured melamine with Brava brushed stainless steel and Mocha Gloss glass

# ENVISION.



# Gibson, Bella & Carlton

REFLECT your stylish personality with elegant, high-gloss acrylic finishes and crisp metallic accents.



# ENVISION.



## Gibson & Bella

MIX materials to add depth to your design. Richly stained premium veneer and reeded glass complement high-gloss charcoal acrylic.





## Bella & Brava

ENERGIZE your kitchen with a trio of finishes: fiery Spanish Paprika Classic, rustic Cappuccino, and Black Matte glass. Matching Spanish Paprika panels conceal tall appliances to keep the spotlight on handmade ceramics and vibrant geodes.



# ENVISION.



## Pike's Peak & Potter's Mill

EMBRACE the contrast trend by pairing deep Earl Grey with the reclaimed look of Desert Wood textured melamine.








# Bella

UNITE the spirit of European style and the warmth of natural wood tones with sleek stainless steel and rich wenge veneer.



### **CREATE THIS LOOK:**

Bella in Natural on wenge with Carlton brushed stainless steel and Horizontal Reeded glass





# OPTIMIZE.

▼ COOKWARE ORGANIZER
Store lids and oversized cookware in generous Design-Craft interiors.

▼ CHARGING DRAWER Keep countertops clear of cords with a specialized charging drawer.







This all-in-one solution makes the most of under-sink space: built-in shelves organize cleaning products and an integrated mat catches unexpected spills.



➡ PULL OUT CORNER STORAGE Innovative corner base shelves rotate out smoothly—no more wasted space or lost items.

#### FULL ACCESS CORNER BASE STORAGE ▼

Get spectacular use out of a typically dark, underutilized cabinet.

TIERED CUTLERY DIVIDER ▼
An innovative sliding tray







BIN STORAGE 
Simply snap on the 
lid and keep pasta, 
cereal, and other 
staples fresh.



PEG BOARD DRAWER ORGANIZER 
Use an imaginative peg system to adjust to your ideal storage needs.



DRAWER DIVIDER ORGANIZER An alternative to pegs, these easy-to-use drawer dividers provide unique and customizable storage opportunities.

# OPTIMIZE.

#### ▼ TALL PULL-OUT STORAGE

This double-sided cabinet is ideal for maximum storage of everyday necessities.



## ▼ KNIFE BLOCK Store knives in an easily accessible drawer to free up countertops.







▲ PULL-OUT STORAGE RACK Store spices neatly with a sleek base pull-out.



▲ WASTE BASKET CABINET

Conceal compost, recycling, and garbage in a single cabinet that rolls out seamlessly.


## VERTICAL LIFT DOOR WITH AUTO DRIVE

With just a touch, doors lift straight up and stay put, giving you easy access to dishes and more.

### TIERED STORAGE

A hidden drawer maximizes organization while maintaining the sleek, minimalist lines of a single deep drawer.









CANISTER PULL-OUT

Organize kitchen tools in a pull-out with dedicated canisters for utensils.

PULL-OUT PANTRY Tuck small appliances away in a pull-out with non-skid shelves.

# EXPLORE limitless possibilities.

Dozens of classic and specialty materials give you the choices to express your unique style.





# Wood Species & MDF


Embrace the organic beauty of natural hardwoods or the smooth aesthetic of paintable MDF. Each cabinet is sealed with a satin or semi-gloss top-coat to protect against daily wear. Consider painted MDF as an alternative to maple.

Paintable MDF is a great alternative to maple. Painted MDF gives a stylish, consistent look that is durable and more resistant to warping, expansion and contraction than solid hardwoods.

The rustic nature of this light brown wood showcases pin knots, open and closed knots. and mineral streaks that are embedded in uniform straightgrain patterns.

The unique cutting of this oak creates close-knit vertical a textured and figured appearance. Oak ranges in color from light tan to brown.









The esteemed look of cherry

varying shades of brown, and

ranges from light pink to

deepens in color with age.



Arching grain patterns are typical of the classic oak species. Natural wood colors range from light tans to dark reds and browns.

Bold, prominent grain patterns are characteristic of hickory. Additional features include: burls, pin knots, mineral streaks and small sound knots.

Maple's smooth texture and uniform grain patterns have a visible color range from creamy white to varying shades of brown, and turn amber with age.



Loxley with Flat Panel in Frappe Classic and Greystone on oak

# Wood Door Styles

Explore the variety of styles shown here, or visit designcraftcabinets.com for the full selection.

- ▼ POTTER'S MILL FLAT PANEL Eagle Rock Sable Glaze and Highlight on cherry
- ▼ VICTORIA RAISED PANEL Peppered Appaloosa on maple











▼ DEVONSHIRE FLAT PANEL Magnolia Pewter Highlight\*

▲ DEVONSHIRE FLAT PANEL Gray Owl Classic\*



◆ PROVIDENCE FLAT PANEL Fauna Classic\*


▲ MADISON BEADED PANEL Tidal Classic\*

<sup>\*</sup>Painted doors are in either maple or MDF. See your Design-Craft designer for available material per door style.

# Wood Door Styles

▼ BAHAMAS Peppercorn on cherry

▼ SONOMA FLAT PANEL Sea Salt Classic\*



▲ PROVIDENCE RAISED PANEL

Smoke on oak



▼ HUDSON FALLS FLAT PANEL Cottage White Sheer on quartersawn oak



▼ CALISTOGA RAISED PANEL Lakeshore Classic\*









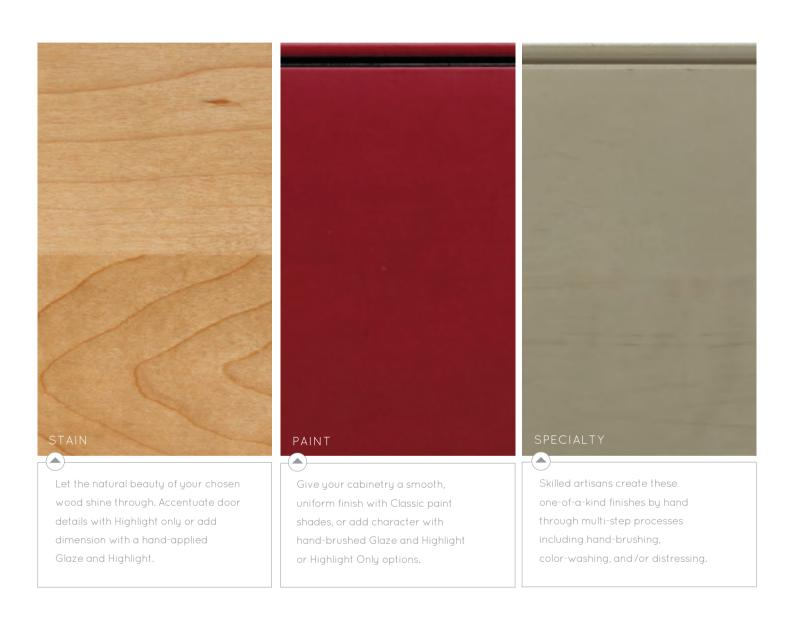
◆ POTTER'S MILL RAISED PANEL Gale Classic\*

<sup>\*</sup>Painted doors are in either maple or MDF. See your Design-Craft designer for available material per door style.



# Wood Finishes

Take your pick of a broad spectrum of stains, paints, and specialty finishes to create a look that expresses your personal flair.



### **CREATE THIS LOOK:**

Loxley with Flat Panel in Irish Créme Classic and Peppered Appaloosa on cherry; Bella in Smoke on heartwood

# Stain

From a standard stain to the rich patina of a glaze, select the finish technique that suits your décor.

▼ HIGHLIGHT ONLY applicable to wood door styles



▲ STAINS applicable to wood and premium veneer door styles



▼ GLAZE & HIGHLIGHT applicable to wood and premium veneer door styles



HIGHLIGHT ONLY

Hand-brushed glaze on doors, drawer fronts, molding and accessories accents and defines detail without changing the overall base color.



Sandalwood



Sandalwood Burnt Sienna Highlight Only

# GLAZE & HIGHLIGHT

Glaze is sprayed over all finished components, then hand-wiped, changing the base color.

Highlighting is added to define details on doors, drawer fronts, moldings and accessories.



Sandalwood Burnt Sienna Glaze and Highlight

# Paint

Express yourself in color, then select from four paint treatments—Classic, Highlight Only, Glaze and Highlight, or Heirloom—to achieve a look you will love.

### CLASSIC FEATURES:

- Base primer fill coat for a smooth surface
- Complete enamel coverage for lustrous color

### HIGHLIGHT ONLY FEATURES:

- Includes Classic features
- Highlight defines details on doors, drawer fronts, moldings and accessories

### GLAZE & HIGHLIGHT FEATURES:

- Includes Highlight Only features
- Glaze adds a patina over the base color

# **HEIRLOOM FEATURES:**

- Includes Glaze and Highlight features
- Random distressing
- Artful sand-through
- Softly sanded corners



▲ CLASSIC

applicable to maple

and MDF door styles.

Carriage Black available
in additional species



▲ HIGHLIGHT ONLY applicable to maple and MDF door styles



▲ GLAZE & HIGHLIGHT applicable to maple and MDF door styles



▲ GLAZE & HIGHLIGHT WITH HEIRLOOM DISTRESSING applicable to maple door styles—Carriage Black available in additional species

# HIGHLIGHT ONLY

Hand-brushed glaze on doors, drawer fronts, molding and accessories accents and defines detail without changing the overall base color



Saffron Mocha Highlight Only

# GLAZE & HIGHLIGHT

Glaze is sprayed over all finished components, then hand-wiped, changing the base color. Highlighting is added to define details on doors, drawer fronts, moldings and accessories.



Saffron Mocha Glaze and Highlight



Saffron Classic

# Distressing

Create a one-of-a-kind look with specialty distressing, offered in four levels of character—lightly with Heirloom, subtly worn with Antique, and weather-beaten with Legacy. Specialty Appaloosa Collection finishes give you true-to-life aging.



▲ LEGACY distressing

applicable to select wood door styles on select stain with

Glaze and Highlight finishes

▼ HEIRLOOM distressing applicable to select wood door styles on select paint with Glaze and Highlight finishes





▲ APPALOOSA COLLECTION

available on select wood door styles



▼ ANTIQUE distressing applicable to select wood door styles on select stain with Glaze and Highlight finishes







# HEIRLOOM DISTRESSING FEATURES:

- Dents (automated)
- Softly sanded corners and profiles

# ANTIQUE DISTRESSING FEATURES:

- Hand applied dents
- Softly sanded corners and profiles

# LEGACY DISTRESSING FEATURES:

- Hand applied dents
- Softly sanded corners and profiles
- Knife splits
- Worm holes
- Cowtailing
- Chisel marks

## APPALOOSA DISTRESSING FEATURES:

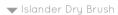
- Hand applied dents
- Softly sanded corners and profiles
- Knife splits
- Worm holes
- Chisel marks
- Cowtailing
- Brushed glaze accents

# Specialty Finishes

If your vision includes incredibly detailed, historic looks, take a closer look at the Coastal and Stoney Brooke specialty finish treatments.

## COASTAL COLLECTION FEATURES:

- Available on wood and premium veneer door styles
- SHEER: Color-washed stain
- DRY-BRUSH: Dry hand-brushed accent





▼ Seagrass Dry Brush





▲ Cottage White Sheer



▲ Harbor Mist Dry Brush



▲ Castle Rock Sheer

# STONEY BROOKE FEATURES:

- Multiple glaze materials onto stain
- Thicker than standard glaze
- Varying shades of glaze
- Textural feel and appearance
- Available on oak, quartersawn oak and straight-grain red oak










▲ STONEY BROOKE COLLECTION Greystone



# Premium Veneer & MDF Styles

These premium hardwood veneer styles are available exclusively on the Bella door style to add eye-catching, trend-forward looks to your home. Or select a paintable MDF door for maximum durability with minimum maintenance.



veneers. Straight-grain Red Oak is

a premium cut veneer displaying beautiful character and natural figuring

of the wood.

### CREATE THIS LOOK:

resistant to warping, expansion and

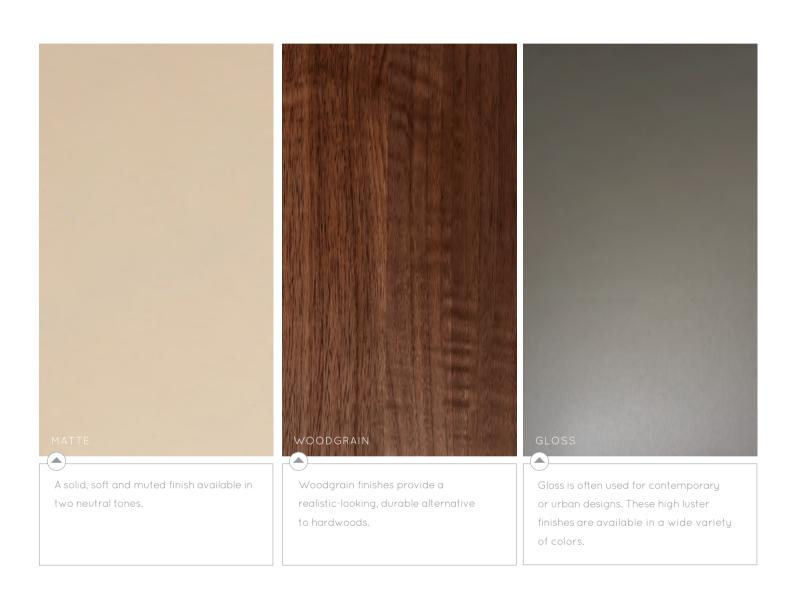
Bella in Eagle Rock on whitewood (Finish Select) with Brava brushed stainless steel and White Gloss glass

a specialized look to your décor.



# Thermofoil

Lustrous and durable thermofoil is available in classic woodgrain, contemporary gloss, or modern matte finishes.



### CREATE THIS LOOK:

Bella in Natural on bamboo, and Eaton in Pearl thermofoil

# Thermofoil Door Styles

▼ WINTERBERRY Golden Applewood available in matte and woodgrain finishes





▲ LINCOLN Dune available in matte finishes



▲ FENWICK Polar available in matte finishes

▼ CALEDON Polar available in matte finishes



▼ WATTSBURG thermofoil Honeysuckle Cherry also available in matte finishes



▲ EATON Amber Walnut available in matte, woodgrain and gloss finishes

# Exclusive Styles & Colors

Acrylic styles and colors create the ultimate in drama when incorporated into your new room. Created by applying a thick layer of clear gloss to a specialized base, the acrylic material provides a rich, high-shine finish.




Sleek and sophisticated, acrylic finishes are highly reflective.



Gibson in Gardenia acrylic with Catania brushed stainless steel and Frosted glass



# Acrylic



▲ GIBSON Cornflower Blue

# Exclusive Styles & Colors

The Remnants Collection is fashioned with advanced European technology using textured melamine material to emulate the tones and characteristics found in time-worn woods. It is available on the Pike's Peak door style in four colors—each color has a unique grain pattern and texture. The Remnants Collection is a striking complement to painted, metal or glass doors. Ask your designer for a sample, and feel the artistry for yourself.



# **CREATE THIS LOOK:**

Pike's Peak in Tobacco textured melamine



Pike's Peak Silver Moss



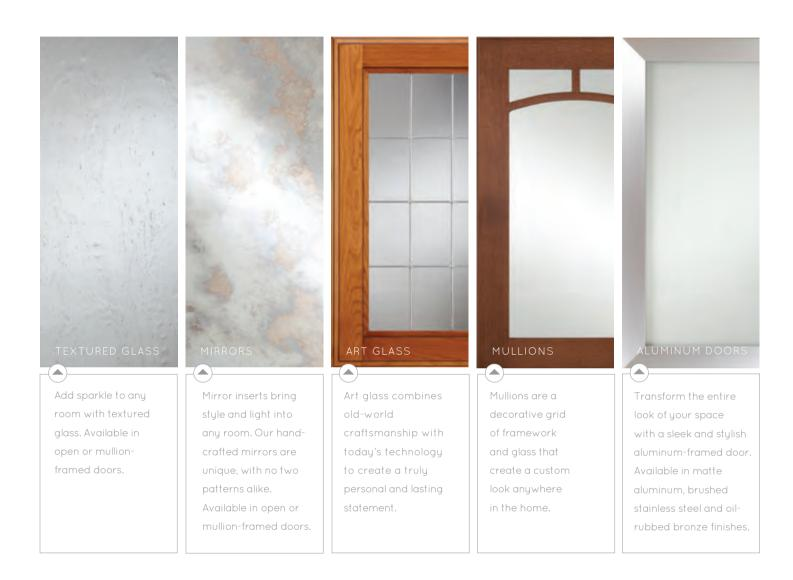






# Decorative Inserts & Doors


Select mullions from traditional to ultramodern styles to coordinate with wood, premium veneer, and thermofoil doors and choose from a variety of glass and mirror inserts to further embellish cabinetry.



### **CREATE THIS LOOK:**

Bella in Smoke on heartwood, and Gibson White Dahlia acrylic with Carlton brushed stainless steel and Frosted glass

# Decorative Doors



Design-Craft.

# ▼ PATINA mirror



# EXPERIENCE innovative artistry.

Discover the subtle, yet essential elements that give Design-Craft cabinets the edge in construction, durability, and beauty.

# CRAFTSMANSHIP

Each cabinet is
handcrafted one
at a time to your
exact specifications
with careful
attention to detail for
exceptional quality.

# STANDARD

Premium features are included as standard on every Design-Craft cabinet, including Quiet Close hinges, 3/4" thick furniture board end panels, and 5/8" thick solid-wood dovetail drawers.

# UPGRADES

Choose the look and performance level you desire in your home with upgrade choices.



Design-Craft cabinets comply with the nationally recognized KCMA/ANSI 161.1 Standard and have successfully completed a rigorous battery of tests simulating years of typical household use.

# EXPERIENCE.

## ▼ QUIET CLOSE FULL EXTENSION drawer guides

Every Design-Craft drawer features full-extension drawer guides that give you access to everything inside. A simple push will get these drawers going into the closed position, softly and quietly.





# ▲ HEAVY-DUTY 3/4" thick materials

The ultimate in confidence with standard furniture board or upgraded plywood cases (sides, bottoms and floors) that are 33% thicker than most framed cabinets.

# ▼ QUIET CLOSING doors

Special 110-degree opening door hinges slow the occasional slam for a peaceful kitchen, day and night.



### ▼MAPLE natural melamine interior

A beautiful, natural-looking maple melamine interior applied to standard furniture board or natural maple veneer interiors applied to upgraded plywood.





# ▲ WHITE melamine interior

A bright, fresh cabinet interior greets you every time with white melamine, applied to either standard furniture board or upgraded plywood.



▲ 5/8"THICK SOLID-WOOD DOVETAIL drawers



▲ 3/4" THICK FURNITURE BOARD end panels Shown with finished end.



▲ INTIVO METAL DRAWERS Easy-clean metal drawer sides and melamine bottoms make a bright, fresh complement to contemporary kitchens (upgrade option).



▲ 3/4"THICK PLYWOOD end panels Shown with finished end.

# SUSTAIN tomorrow's adventures.

Conserve your resources and the planet's by choosing cabinets built to last a lifetime, reducing the cost and environmental impact of replacement. Every piece of cutting-edge, trend-forward cabinetry is built here in the United States with wood products sourced from sustainably-managed forests in California, Oregon, and Michigan.



Planting season in this northern California forest is sustainably managed by the Michigan-California Timber Company, our primary timber supplier.

# GREEN INITIATIVES

Investing in the future of our planet starts with strong partnerships—we work closely with ecologists and forestry experts to promote healthy timberlands where wildlife thrives and people can enjoy nature's beauty for generations to come. We also continually push the boundaries of manufacturing technology to ensure that our production processes are as efficient as possible.

# CERTIFICATIONS



Design-Craft cabinets are built to the highest standards—all our products are TSCA Title VI compliant, and we have been recognized by key green organizations in the cabinetry industry, including the Kitchen Cabinet Manufacturers Association Environmental Stewardship Program. Design-Craft may also help your building or project achieve LEED certification.

### Printing Limitations

Product photography and illustrations have been reproduced as accurately as print and web technologies permit. To ensure highest satisfaction, we suggest you view an actual sample from your nearest Design-Craft dealer for best color, wood grain and finish representation.

### Product Availability

Styles and product availability may vary slightly from those shown in this catalog due to material availability and/or improvements to our designs. Specifications are subject to change without notice. Check with your authorized dealer for product specifications before planning your kitchen.



Kitchen Cabinet Manufacturers Association Environmental Stewardship Program All Products Impact the Environment For ESP Program Criteria, Visit kcma.org



Design-Craft Cabinets may help your building or project achieve LEED certification by contributing towards credits in two areas: Materials and Resources and Regional Materials.

# Design-Craft

10501 10th Street, Waconia, MN 55387

# Great design. Greater capacity.

Create a space that expands your horizons and launches you into your passions.

DESIGNCRAFTCABINETS.COM











